



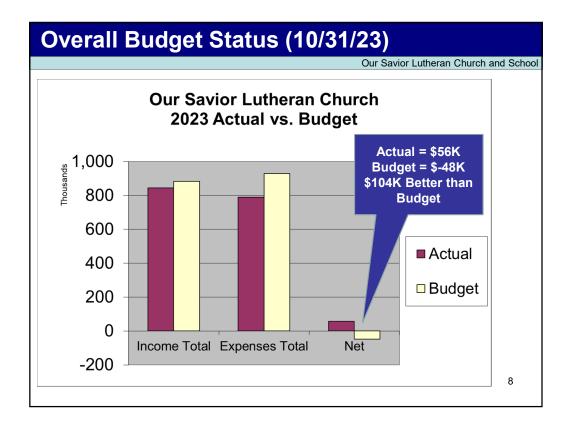


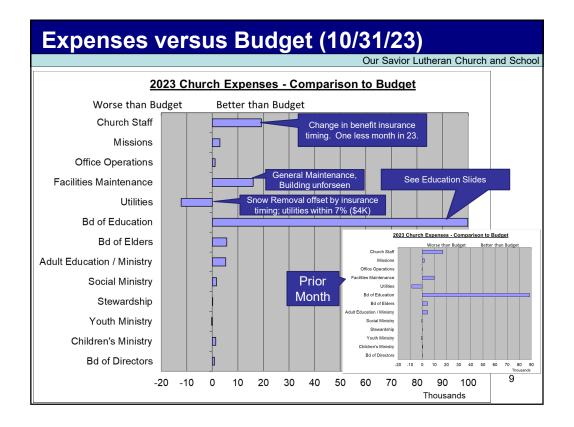


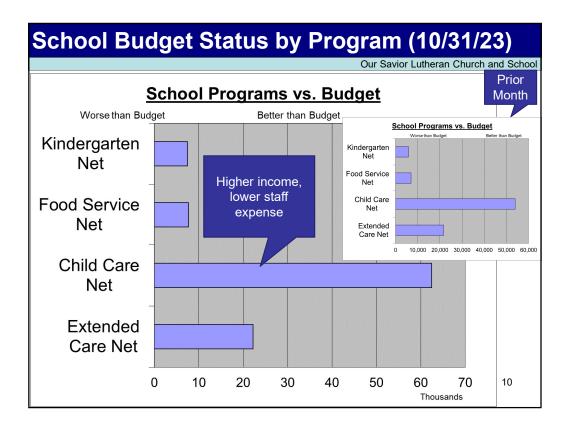


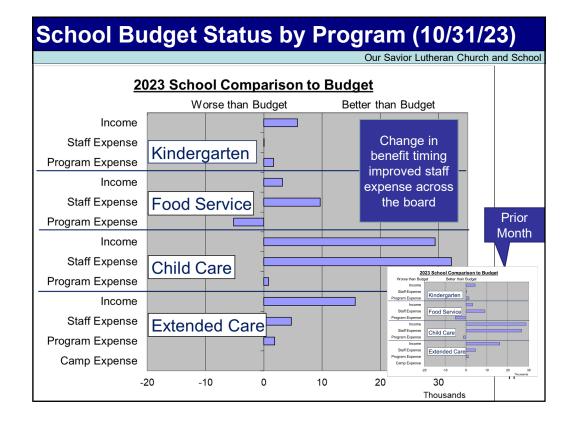
High Level Sche	αι	lle														
								Our	r Sav	ior L	uthe	ran C	Churc	ch an	d Scl	hoo
	•		. +		anta	mbr				ctob	<u></u>			Nove	mha	
	40	ugu: 20	27	3	epte 10	17	24	1	8	15	22	29	5	12	19	26
Week of: Request Inputs from Budget Owners	15	20	27	3	10	17	24	1	0	15	22	29	5	12	19	20
Receive Initial Inputs																
Review and Finalize Inputs																
Prepare balanced budget																
Review with BOD - 10/17																
Town Hall - 10/22																
Final Revisions																
Congregational Meeting - 11/19																
	This w	On Trac Caution		le							This we	eek			This we	ek

				-	Lutheran Church a	
Income	Owner	10/19/2023		Income	Owner	10/19/20
General Offerings	Stewardship/Gary			Education Fund Raisers	Renae	
Other Income	Dave F			Child Care	Renae	
				Kindergarten	Renae	
Expense				Extended Care	Joe	
Operations			School	Food Service	Renae	
Church Staff	Pastor		Ē	Expense		
Missions	Pastor/Missions		S	Operations		
Office Operations	Laurie B			Child Care	Renae / Laurie	
Facilities Maintenance	Pastor / Trustees			Kindergarten	Renae / Laurie	
Facilities Maintenance				Extended Care	Joe	
5 Utilities	Pastor / Trustees			Food Service	Renae / Laurie	
Programs					Awaiting Input	
Bd of Elders	Pastor				Initial Inputs Recv'd	
Adult Education / Ministry	Fred L				Input Complete	i
Social Ministry	Laura K					
Stewardship	Sandy B					
Youth Ministry	Joe A					
Children's Ministry	Laura K					
Bd of Directors	Josh					

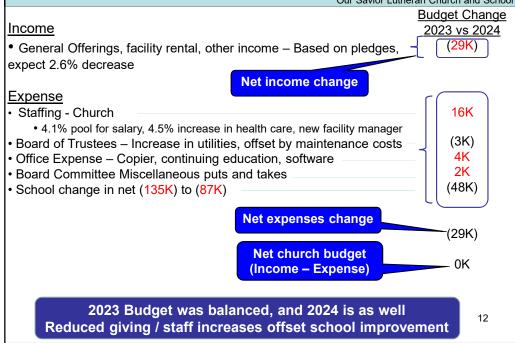








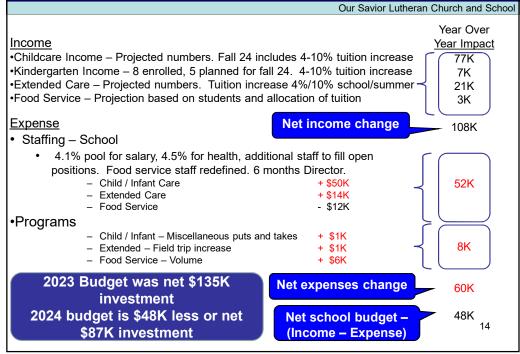
Budget – Major Assumptions - Church



2021 Actual 986,622 0 19,636 213 1,006,471 463,629 231,806	2022 Actual 1,007,847 0 13,300 1,189 1,022,336 492,115	2023 Projection 1,081,857 0 10,194 1,424 1,093,475		0 11,000 1,150 1,101,097	Budget to 2023 Actual % Change 0.7% NA 7.9% 0.0% 0.7%	23 Budge to 24 Budg % Change -2.8% NA 15.8% 47.4% -2.6%
986,622 0 19,636 213 1,006,471 463,629	1,007,847 0 13,300 1,189 1,022,336 492,115	Projection 1,081,857 0 10,194 1,424 1,093,475	1,120,030 0 9,500 780 1,130,310	1,088,947 0 11,000 1,150 1,101,097	2023 Actual % Change 0.7% NA 7.9% 0.0% 0.7%	to 24 Budg % Chang -2.8% NA 15.8% 47.4% -2.6%
986,622 0 19,636 213 1,006,471 463,629	1,007,847 0 13,300 1,189 1,022,336 492,115	1,081,857 0 10,194 1,424 1,093,475	1,120,030 0 9,500 780 1,130,310	1,088,947 0 11,000 1,150 1,101,097	% Change 0.7% NA 7.9% 0.0% 0.7%	% Chang -2.8% NA 15.8% 47.4%
0 19,636 213 1,006,471 463,629	0 13,300 1,189 1,022,336 492,115	0 10,194 1,424 1,093,475	0 9,500 780 <u>1,130,310</u>	0 11,000 1,150 1,101,097	NA 7.9% 0.0%	NA 15.8% 47.4% -2.6%
0 19,636 213 1,006,471 463,629	0 13,300 1,189 1,022,336 492,115	0 10,194 1,424 1,093,475	0 9,500 780 <u>1,130,310</u>	0 11,000 1,150 1,101,097	NA 7.9% 0.0%	NA 15.8% 47.4% -2.6%
19,636 213 <u>1,006,471</u> 463,629	0 13,300 1,189 1,022,336 492,115	0 10,194 1,424 1,093,475	0 9,500 780 <u>1,130,310</u>	0 11,000 1,150 1,101,097	7.9% 0.0% 0.7%	15.8% 47.4% -2.6%
213 1,006,471 463,629	1,189 1,022,336 492,115	1,424	780	1,150	0.0%	47.4%
213 1,006,471 463,629	1,022,336 492,115	1,093,475	1,130,310	1,101,097	0.7%	-2.6%
463,629	1,022,336 492,115	1,093,475		1,101,097	0.7%	-2.6%
463,629	492,115					
463,629	492,115					
	,	505.214	524 440	540 750		
	,	505.214	524 440	540 750		
	,	505.214	524 440	540 750		
231 806			524,449	540,753	7.0%	3.1%
201,000	262,780	249,111	252,866	249,170	0.0%	-1.5%
45,103	39,339	35,902	37,420	41,120	14.5%	9.9%
72,956	96,945	98,852	101,745	102,234	3.4%	0.5%
67,812	64,401	64,005	78,640	80,340	25.5%	2.2%
881,304	955,580	953,083	995,120	1,013,616	6.4%	1.9%
(5,317)	(61,938)	(4,908)	(135,190)	(87,481)	1682.3%	-35.3
	/		· · · ·			
886,621	1,017,518	957,991	1,130,310	1,101,097	14.9%	-2.6%
119,849	4,818	135,484	0	0		13
Draft bu						13
		(5,317) (61,938) 886,621 1,017,518	(5,317) (61,938) (4,908) 886,621 1,017,518 957,991	(5,317) (61,938) <mark>(4,908) (135,190)</mark> 886,621 1,017,518 957,991 1,130,310	(5,317) (61,938) (4,908) (135,190) (87,481) 886,621 1,017,518 957,991 1,130,310 1,101,097	(5,317) (61,938) (4,908) (135,190) (87,481) 1682.3% 886,621 1,017,518 957,991 1,130,310 1,101,097 14.9%

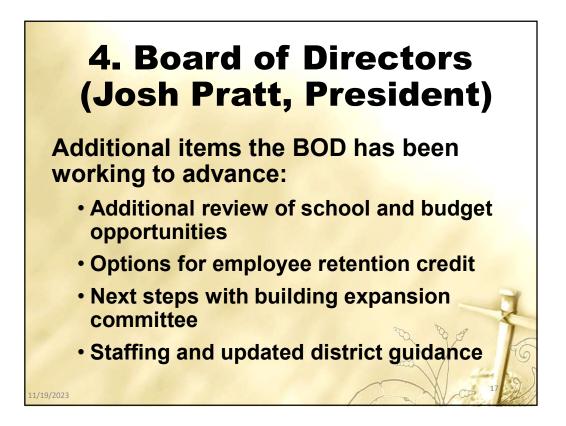
Input Status / Update – Church w/School


Budget – Major Assumptions - School



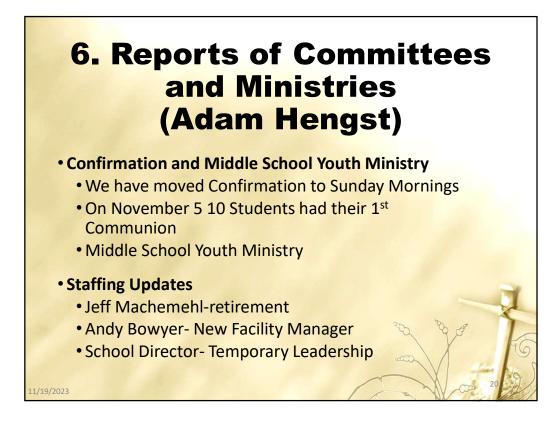
Our Savior Lutheran Church and Scho									
Education Program	2021 Actual	2022 Actual	2023 Projection	2023 Budget	2024 Proposed	Budget to 2023 Actual % Change	23 Budget to 2 Budget % Chan		
Kindergarten									
Income	52,325	44,969	49,000	43,234	50,266	2.6%	16.3%		
Expense	76,882	80,185	81,803	83,505	83,279	1.8%	-0.3%		
Kindergarten Net	(24,557)	(35,215)	(32,803)	(40,271)	(33,013)	0.6%	-18.0%		
Food Service									
Food Service Net	2,678	(7,700)	(14,590)	(22,759)	(13,085)		-42.5%		
Child Care									
Income	464,848	558,228	647,938	618,534	695,123	7.3%	12.4%		
Expense	452,332	576,692	622,549	685,561	736,883	18.4%	7.5%		
Child Care Net	12,516	(18,464)	25,388	(67,027)	(41,760)	-264.5%	-37.7%		
Extended Care									
Income	63,535	72,940	97,589	81,900	103,000	5.5%	25.8%		
Expense	68,397	81,299	88,293	94,833	110,423	25.1%	16.4%		
Extended Care Net	(4,862)	(8,358)	9,296	(12,933)	(7,423)	-179.9%	-42.6%		
Education Fund Rais	8,906	7,800	7,800	7,800	7,800	0.0%	0.0%		
Net	(5,317)	(61,938)	(4,908)	(135,190)	(87,481)	1682.3%	-35.3%		







5. Membership Changes (out)							
Name	Children	Change					
Joseph Cox		Release					
Jeffrey & Maggi Seybold	Emilia, Lucas	Release					
Jeffrey & Christia Sturm	Adria, Ethan	Release					
James & Cora Dulas	Addison, Cedric	Transfer					
11/19/2023		15 M					



6. Reports of Committees and Ministries (Adam Hengst)

100 Year Anniversary

- Congregational Music Celebration
 - December 20
- 100 Year Celebration and Worship
 - June 16
 - Pastor Zahrte will be here and will be helping lead worship

Evangelism

- Looking into how we can share the Gospel with people in our community
- Door hangers and visits



6. Early Childhood Advisory Committee

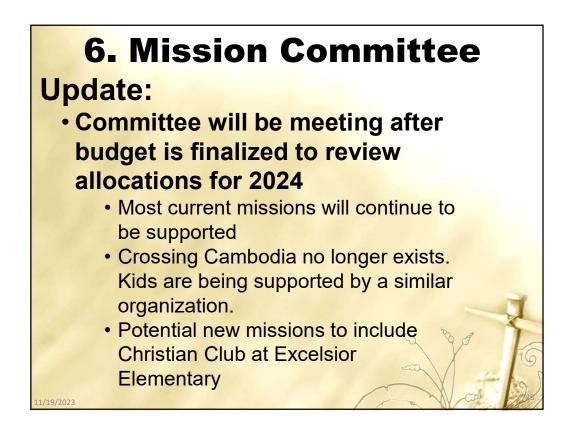
Enrollment: Current

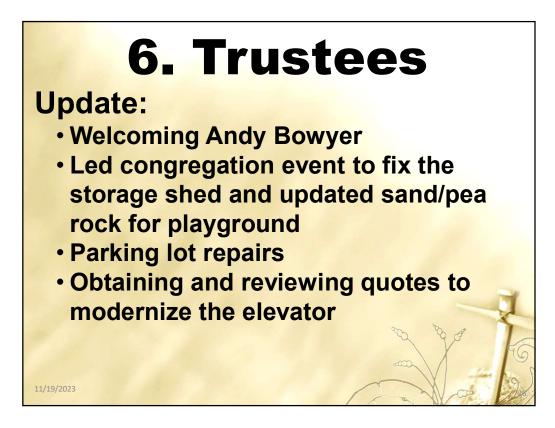
Kola (Infants): 8 Ducky (Toddlers): 17 Lamb (3-4 yr olds): 17 Whale (4-5 yr olds): 15 (with 3 more coming) Kindergarten: 8 Extended Care (Elem age): 31

11/19/2023







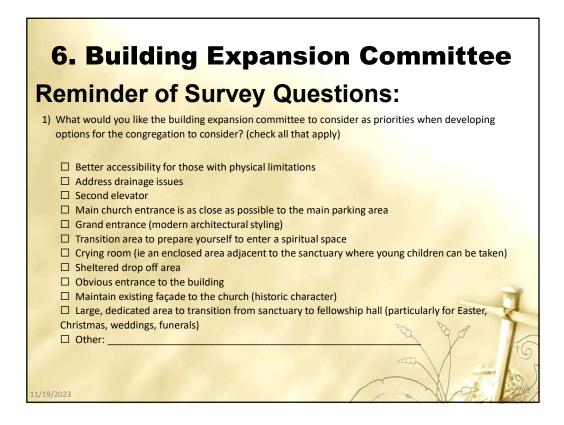


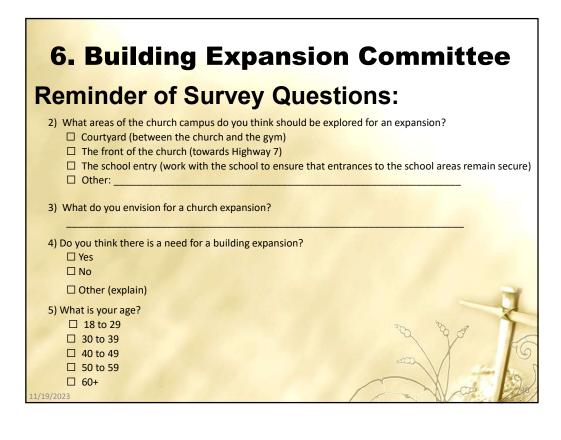
6. Building Expansion Committee

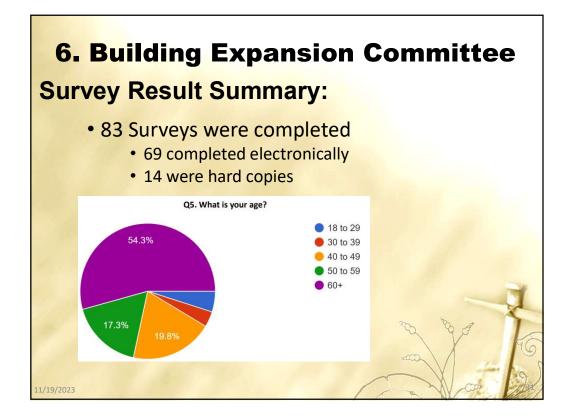
- A few years ago the long-term planning committee identified the narthex as an area of opportunity based on congregational surveys
- After several discussions and looking at previous expansion plans it was determined that a fresh look should be taken
- A new committee was formed to review the need for and options of potential modifications or expansion to the current building
 - First meeting was held end of April

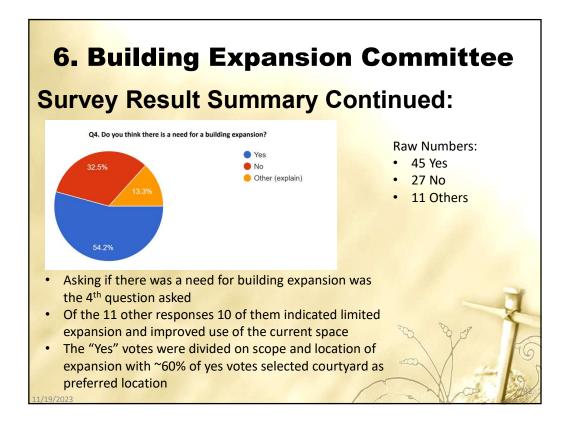
6. Building Expansion Committee

- The mandate was to review the need for and options of a possible building expansion to assist the board in bringing options before the congregation
- Through many meetings and discussions the committee determined it prudent to get input directly from the congregation and a survey was sent out in late summer

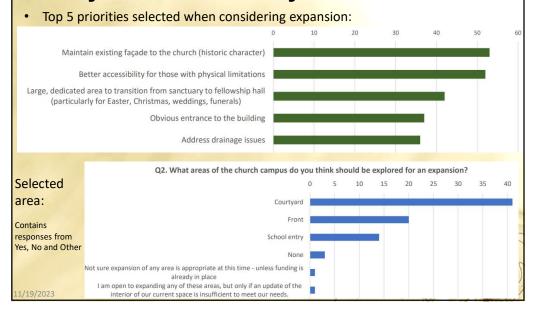








6. Building Expansion Committee Survey Result Summary Continued:



6. Building Expansion Committee Survey Result Summary Continued: What do you envision for a church expansion: There were many passionate comments both in favor and opposed to • an expansion Most common responses were surrounding the following: Space – this included a mix of needing more transition space to having a new fellowship area on the main floor Accessibility – many comments surrounded challenges with stairs both coming from the parking lot and getting to other areas of the church from the sanctuary Stewardship – approximately 20% of the respondents commented on cost and cautioned that we should proceed carefully or not at all due to financial concerns 2/4/2023









